


220CMQ025

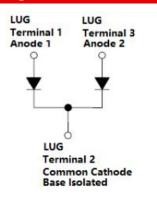
Technical Data Data Sheet N1193, Rev. D

RoHS 🧭

220CMQ025 SCHOTTKY RECTIFIER



Circuit Diagram



Features

- 150℃ T_J operation
- Center tap module
- High purity, high temperature epoxy encapsulation for
- enhanced mechanical strength and moisture resistance
- Low forward voltage drop
- High frequency operation
- Guard ring for enhanced ruggedness and long term reliability
- Base plate: Nickel plated; Terminals: Nickel plated
- The terminal hardware is supplied with the module.
- The mounting hardware is not supplied. Recommended is the use of 1/4-20 or M6 screws with spring washer.
- This is a Pb Free Device
- All SMC parts are traceable to the wafer lot
- Additional testing can be offered upon request

Applications

- High current switching power supply
- Plating power supply
- Free-Wheeling diodes
- Reverse battery protection
- Converters
- UPS System
- Welding

Maximum Ratings(limiting values, at 25 °C unless otherwise specified):

| Characteristics | Symbol | Condition | Max. | Units |
|--|--|---|---------------------------------|-------|
| Peak Repetitive Reverse Voltage Working Peak Reverse Voltage DC Blocking Voltage | V _{RRM} V _{RWM} V _R | - | 25 | V |
| Average Rectified Forward Current | I _{F(AV)} | 50% duty cycle @T _c =74°C, rectangular wave form | 110(Per Leg) 220(Per Device) | A |
| Peak One Cycle Non-Repetitive Surge Current (Per Leg) | I _{FSM} | 8.3 ms, half Sine pulse | 2850 | А |

http://www.smc-diodes.com - sales@ smc-diodes.com •



Technical Data Data Sheet N1193, Rev. D

220CMQ025

RoHS 🤇

Electrical Characteristics:

| Characteristics | Symbol | Condition | Тур. | Max. | Units |
|--------------------------------|-----------------|---|------|--------|-------|
| Forward Voltage Drop(Per Leg)* | V _{F1} | @ 110A, Pulse, T _J = 25 °C | 0.48 | 0.50 | V |
| | V _{F2} | @ 110A, Pulse, T _J = 125 °C | 0.39 | 0.42 | V |
| Reverse Current(Per Leg)* | I _{R1} | $@V_R = rated V_{R, T_J} = 25 \ ^{\circ}C$ | 0.4 | 10 | mA |
| | I _{R2} | $@V_R = rated V_{R,} T_J = 125 \ ^{\circ}C$ | 75 | 560 | mA |
| Junction Capacitance(Per leg) | Ст | @V _R = 5V, T _C = 25 °C f _{SIG} = 1MHz | 5500 | 7400 | pF |
| Voltage Rate of Change | dv/dt | - | - | 10,000 | V/μs |

* Pulse width < 300 µs, duty cycle < 2%

Thermal-Mechanical Specifications:

| Characteristics | Symbol | Condition | Specification | | Units |
|---|---------------------|---|--|--|-------|
| Junction Temperature | TJ | - | -55 to +150 | | °C |
| Storage Temperature | T _{stg} | - | -55 to +150 | | °C |
| Typical Thermal Resistance Junction to Case(Per leg) | $R_{	ext{	heta}JC}$ | DC operation | 0.30 | | °C/W |
| Typical Thermal Resistance Junction to Case(Per package) | $R_{	ext{	heta}JC}$ | DC operation | 0.15 | | °C/W |
| Typical Thermal Resistance, case to Heat Sink | $R_{\theta cs}$ | Mounting surface, smooth and greased | 0.05 | | °C/W |
| Mounting Torque | Тм | - | Mounting Torque Terminal Torque | 3.84(min) 4.80(max) 2.35(min) 3.43(max) | Nm |
| Approximate Weight | wt | - | 110 | | g |
| Case Style | | PRM4 Isolat | ted | | |

• http://www.smc-diodes.com - sales@ smc-diodes.com •

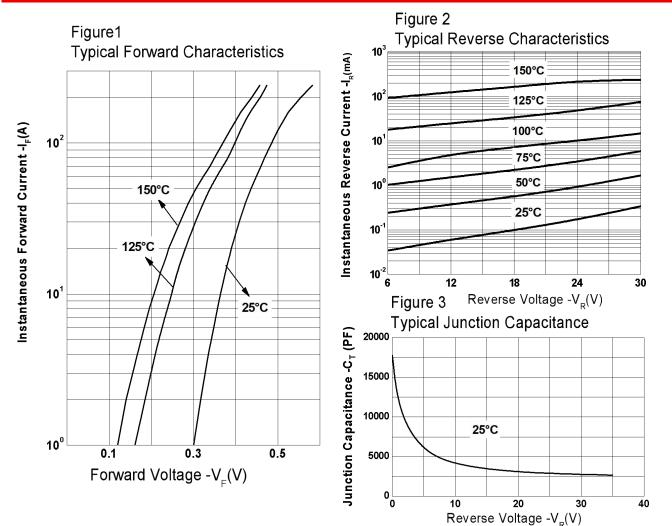
220CMQ025

Technical Data

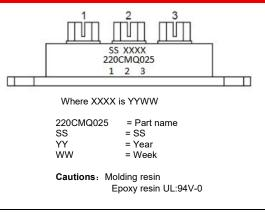
Data Sheet N1193, Rev. D



Ratings and Characteristics Curves



Marking Diagram



Ordering Information

| Device | Package | Shipping | |
|-----------|----------------------------|-----------|--|
| 220CMQ025 | PRM4 Isolated (Pb-Free) | 9 pcs/box | |

- China Germany Korea Singapore United States •
- http://www.smc-diodes.com sales@ smc-diodes.com •

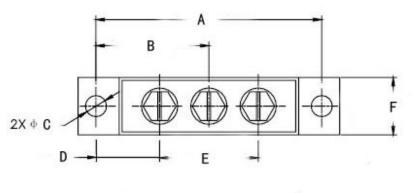


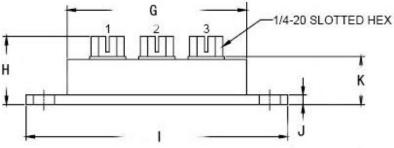
220CMQ025

Technical Data Data Sheet N1193, Rev. D



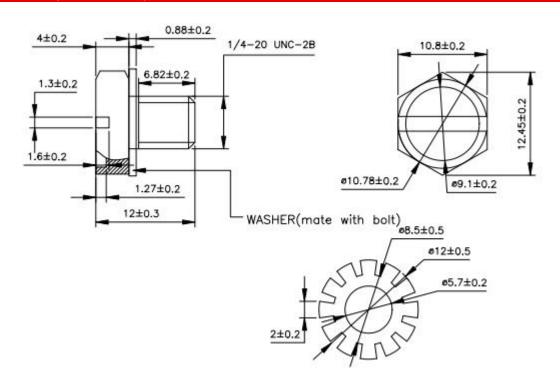
Mechanical Dimensions PRM4 Isolated(Millimeters/Inches)





| SYMBOL | Millimeters | | Inches | | |
|--------|-------------|-------|--------|-------|-------|
| 511 | IDOL | Min. | Max. | Min. | Max. |
| | A | 78.74 | 81.28 | 3.100 | 3.200 |
| | В | 37.47 | 42.55 | 1.475 | 1.675 |
| | С | 6.89 | 7.69 | 0.271 | 0.303 |
| | D | 19.51 | 24.59 | 0.768 | 0.968 |
| | E | 33.02 | 38.10 | 1.300 | 1.500 |
| | F | 17.78 | 20.32 | 0.700 | 0.800 |
| | G | 60.96 | 64.77 | 2.400 | 2.550 |
| | н | 17.56 | 23.55 | 0.691 | 0.927 |
| | I | 90.17 | 92.71 | 3.550 | 3.650 |
| | J | 3.02 | 3.68 | 0.119 | 0.145 |
| | K | 15.75 | 17.50 | 0.620 | 0.689 |

1/4-20 screws (Millimeters)



- China Germany Korea Singapore United States •
- http://www.smc-diodes.com sales@ smc-diodes.com •



Technical Data Data Sheet N1193, Rev. D





DISCLAIMER:

1- The information given herein, including the specifications and dimensions, is subject to change without prior notice to improve product characteristics. Before ordering, purchasers are advised to contact the SMC Diode Solutions sales department for the latest version of the datasheet(s).

2- In cases where extremely high reliability is required (such as use in nuclear power control, aerospace and aviation, traffic equipment, medical equipment, and safety equipment), safety should be ensured by using semiconductor devices that feature assured safety or by means of users' fail-safe precautions or other arrangement.

3- In no event shall SMC Diode Solutions be liable for any damages that may result from an accident or any other cause during operation of the user's units according to the datasheet(s). SMC Diode Solution assumes no responsibility for any intellectual property claims or any other problems that may result from applications of information, products or circuits described in the datasheets.
 4- In no event shall SMC Diode Solutions be liable for any failure in a semiconductor device or any secondary damage resulting from use

at a value exceeding the absolute maximum rating.

5- No license is granted by the datasheet(s) under any patents or other rights of any third party or SMC Diode Solutions.
6- The datasheet(s) may not be reproduced or duplicated, in any form, in whole or part, without the expressed written permission of SMC Diode Solutions.

7- The products (technologies) described in the datasheet(s) are not to be provided to any party whose purpose in their application will hinder maintenance of international peace and safety nor are they to be applied to that purpose by their direct purchasers or any third party. When exporting these products (technologies), the necessary procedures are to be taken in accordance with related laws and regulations..

http://www.smc-diodes.com - sales@ smc-diodes.com •